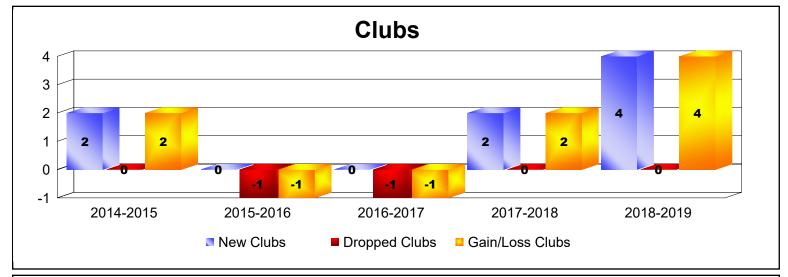
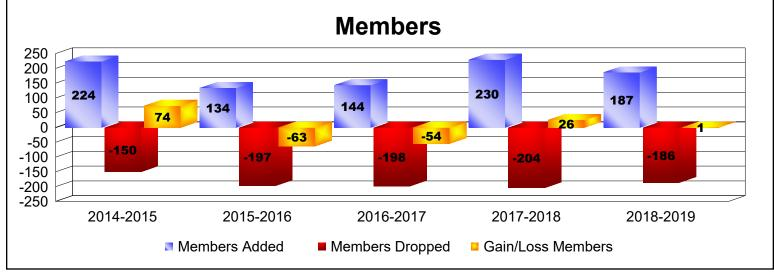
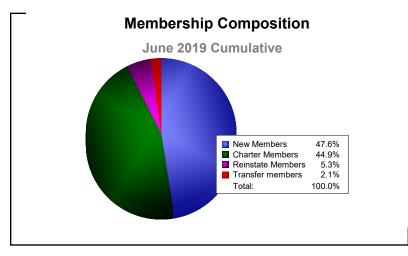
District 4 C6

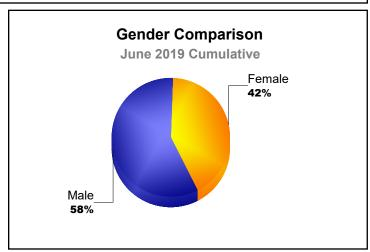
As of June 2019 Cumulative

Year	New Clubs	Dropped Clubs	Gain/ Loss Clubs	New Members	Charter Members	Reinstate Members	Transfer Members	Total Member Added	Total Members Dropped	Gain/ Loss Members
2014-2015	2	0	2	128	62	25	9	224	-150	74
2015-2016	0	-1	-1	115	7	4	8	134	-197	-63
2016-2017	0	-1	-1	124	1	6	13	144	-198	-54
2017-2018	2	0	2	145	63	13	9	230	-204	26
2018-2019	4	0	4	89	84	10	4	187	-186	1
Average	2	0	1	120	43	12	9	184	-187	-3









MBR0065 Page 1 of 1 10/23/2019 1:29:16PM